

### **Description:**

The C3A50Z4 is high performance Alumina ( $Al_2O_3$ ) surface mount termination intended as a low cost alternative to Aluminum Nitride (AlN). The termination is well suited to all cellular frequency bands such as; 5G, LTE, ISM, & MIL-AERO Bands with a power rating of 3 Watts (AVG) and a peak to average ratio of 12dB, makes the part ideal for terminating high power Xinger 90 degree couplers and directional couplers and for use in microstrip circuits. The termination is also RoHS compliant!

#### Features:

- DC to 6000 MHz
- Power 3 W (AVG)
- Peak to Average ration
   12dB
- RoHS Compliant
- Al2O3 Ceramic
- Non-Nichrome Resistive Element
- Low VSWR
- 100% Test
- Small Size

### **General Specifications:**

Resistive Element: Thick Film
Substrate: Al<sub>2</sub>O<sub>3</sub> Ceramic

Terminal Finish: Matte Tin over Nickel Barrier

Operating Temperature: -55 to +150°C (see de-rating curve)

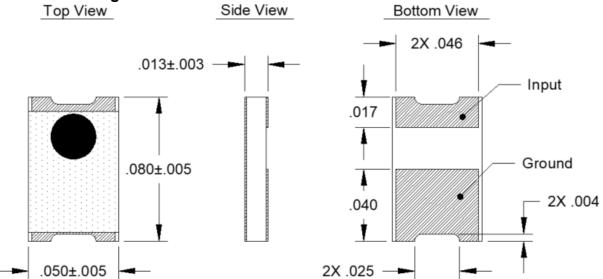
### **Electrical Specifications\*:**

Impedance: 50 Ohms

Power: 3 Watts (Avg Watts @ 100°C)

Frequency Range: DC - 6.0 GHz
Return Loss: >18 dB

## **Outline Drawing:**



Tolerance is  $\pm 0.010$ ", unless otherwise specified. All dimensions in inches.

FOLLOW US

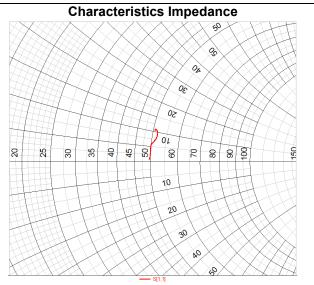
f in © © 
#TTM #TTMTECH #INSPIRINGINNOVATION

<sup>\*</sup>Specification based on unit properly installed using suggested mounting instructions and a 50 ohm nominal impedance. **Specifications subject to change.** 

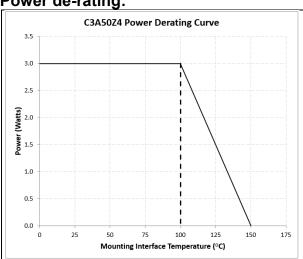


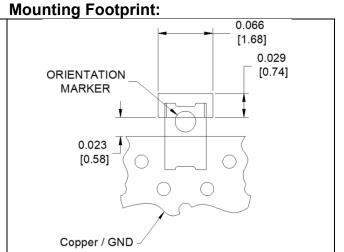
# **Typical Performance:**





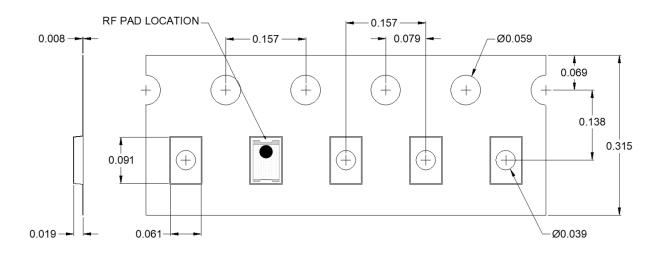
Power de-rating:







# Tape & Reel:



**DESPOOLING DIRECTION -**

ALL DIMENSIONS ARE IN INCHES

Contact us:

rf&s\_support@ttm.com