




Hybrid Coupler 3 dB, 90°



## Features:

- 500 1000 MHz
- Low loss
- High Isolation
- 90° Quadrature
- Surface Mountable
- Tape And Reel
- Convenient Package
- 100% Tested
- Lead Free

### **Description:**

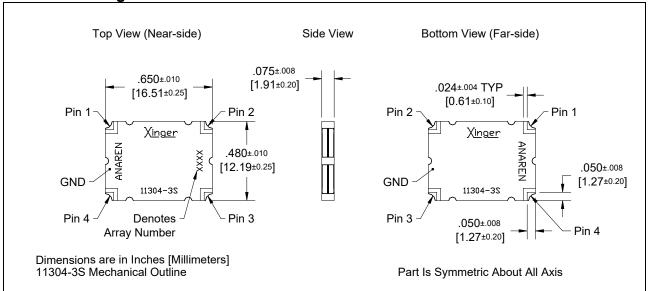
The 11304-3S is a low profile 3dB hybrid coupler in an easy to use surface mount package covering 500 to 1000 MHz. The 11304-3S is ideal for balanced amplifiers and signal distribution and can be used in most high power designs. Parts have been subjected to rigorous qualification testing and units are 100% tested. They are manufactured using materials with x and y thermal expansion coefficients compatible with common substrates such as FR4, G-10 and polyimide.

**Detailed Electrical Specifications:** 

Frequency	Isolation	Insertion Loss	VSWR	
MHz	dB Min	dB Max	Max:1	
500 – 1000	20	0.35	1.25	
Amplitude Balance	Phase Balance	Power	ΘJC	Operating Temp.
dB Max	Degrees	Ave. CW Watts	°C/ Watt	°C
± 0.55	± 3	100	8.6	-55 to +85

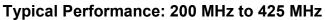
<sup>\*\*</sup>Specification based on performance of unit properly installed on microstrip printed circuit boards with 50  $\Omega$  nominal impedance.

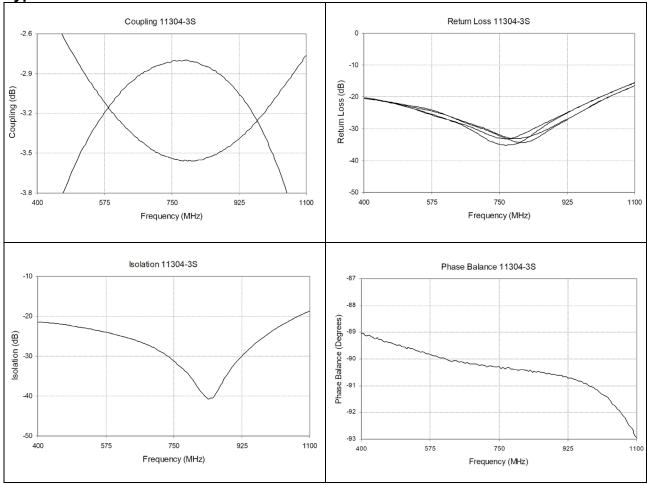
#### **Outline Drawing:**



<sup>\*</sup>Specifications subject to change without notice.



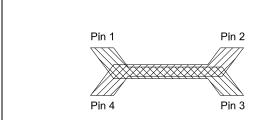




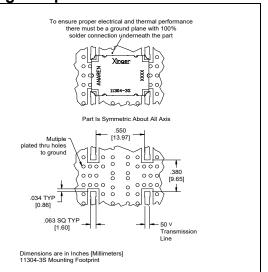


# **Pin Configuration**

## **Mounting Footprint**



Hybrid Coupler Pin Configruation							
	Pin 1	Pin 2	Pin 3	Pin 4			
Configuration #1	Input	Isolated	-3dB, -90°	-3dB, 0°			
Configuration #2	Isolated	Input	-3dB, 0°	-3dB, -90°			
Configuration #3	-3dB, -90°	-3dB, 0°	Input	Isolated			
Configuration #4	-3dB, 0°	-3dB, -90°	Isolated	Input			



Contact us:

rf&s\_support@ttm.com