



## **Ultra Low Profile 0805 Power Divider** $50\Omega$ to $50\Omega$



#### **Description:**

The PD1722J5050S2HF is a low profile, sub-miniature Wilkinson power divider in an easy to use surface mount package. The PD1722J5050S2HF is ideal for high volume manufacturing and delivers higher performances than traditional printed and lumped element solutions. PD1722J5050S2HF is matched to 50  $\Omega$  and has a height profile of 0.5 mm which is ideal for high level integrations in the following markets: WCDMA, and GSM, The PD1722J5050S2HF does not include the resistive element and therefore, requires an external resistor for operation. PD1722J5050S2HF is available on tape and reel for high volume manufacturing pick and place.

### **Detailed Electrical Specifications:**

Specifications subject to change without notice.

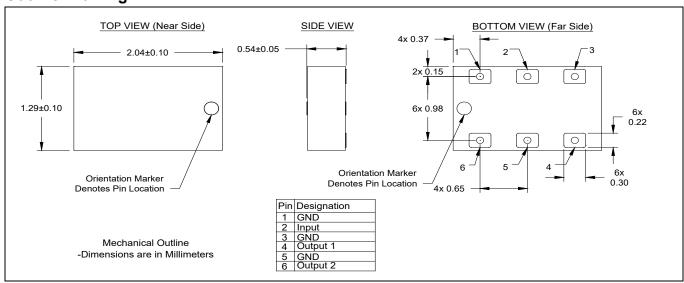
	Features:	
•	1700-2200	MH

- łΖ
- 15 dB Isolation (output ports)
- 0.5mm Height Profile
- $50\Omega$  Input /  $50\Omega$  Outputs
- **Low Insertion Loss**
- **Surface Mountable**
- Tape & Reel
- **Non-conductive Surface**
- **RoHS Compliant**
- **External resistor required**
- **Halogen Free**

louce.	ROOM (25°C)			
Parameter	Min.	Тур.	Max	Unit
Frequency	1700		2200	MHz
Input Port Impedance		50		Ω
Output Port Impedance		50		Ω
Return Loss	10	13		dB
Insertion Loss*		0.6	8.0	dB
Amplitude Balance		0.1	0.3	dB
Phase Balance		1	3	Degrees
Isolation (Output Ports)	15	18		dB
Power Handling @85C			2	Watts
Operating Temperature	-55		+95	°C

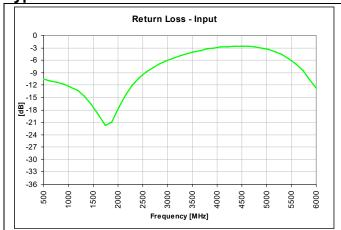
<sup>\*</sup>Insertion Loss stated at room temperature (Insertion Loss is approximately 0.1 dB higher at +85 °C)

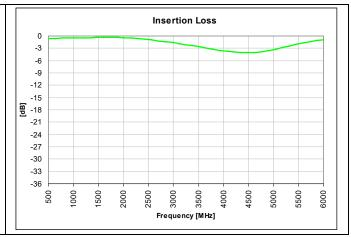
#### **Outline Drawing:**

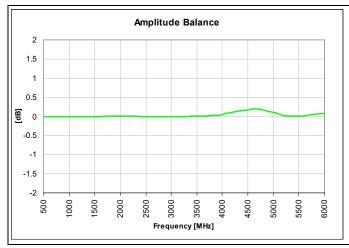


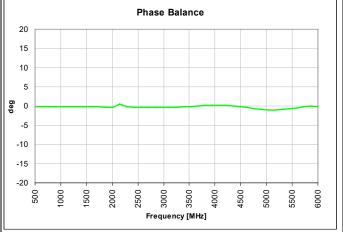


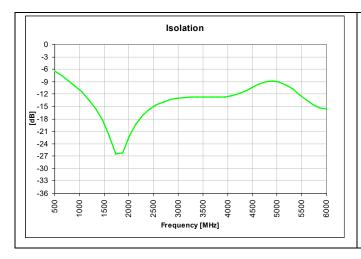
Typical Performance: 500 MHz. to 6.0 GHz.







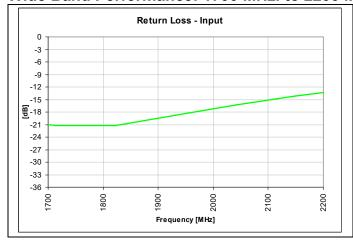




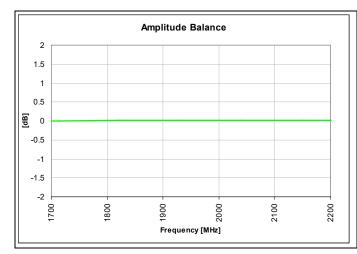


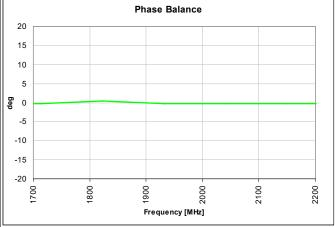


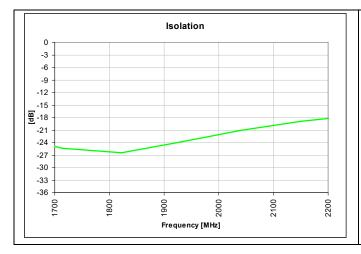
### Wide Band Performance: 1700 MHz. to 2200 MHz.

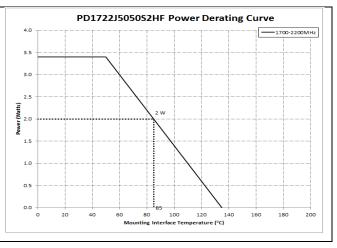












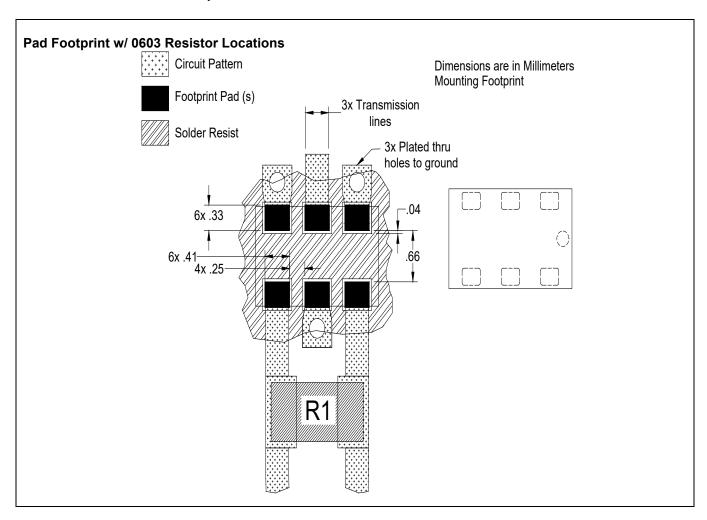


### **Mounting Configuration:**

In order for Xinger surface mount components to work optimally, the proper impedance transmission lines must be used to connect to the RF ports. If this condition is not satisfied, insertion loss, Isolation and VSWR may not meet published specifications.

An example of the PCB footprint used in the testing of these parts is shown below. In specific designs, the transmission line widths need to be adjusted to the unique dielectric coefficients and thicknesses as well as varying pick and place equipment tolerances. In addition, since the PD1722J5050S2HF is a Wilkinson power divider, an external  $0603\ 100\Omega$  resistor must be mounted in locations R1 as shown in the Figure below.

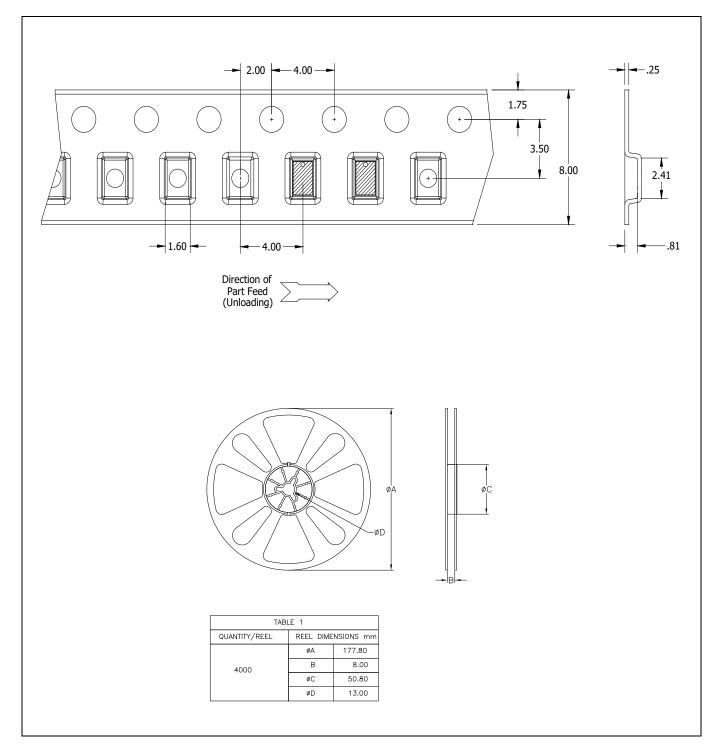
All of the Xinger components are constructed from ceramic filled PTFE composites which possess excellent electrical and mechanical stability.





# **Packaging and Ordering Information:**

Parts are available in reel and are packaged per EIA 481-D. Parts are oriented in tape and reel as shown below. Minimum order quantities are 4000 per reel.



Contact us:

rf&s support@ttm.com

